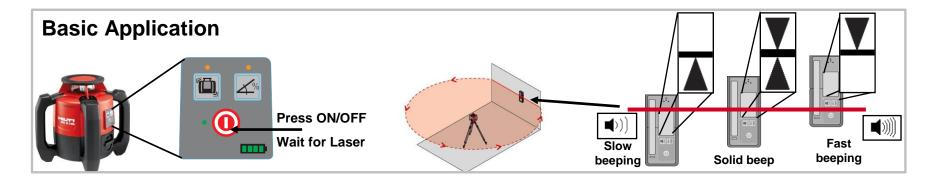


PR 2-HS Quick guide

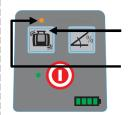


Shock-Mode



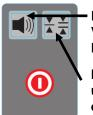
- 1. Press ON/OFF
- 2. Shock-Mode activates automatically after 2 minutes
- 3. If rotator is bumped, laser stops rotating and all LEDs activate

Deactivation:



- 3. Press Shock-Mode button to deactivate Shock-Mode
- 4. LED indicates Shock-Mode is deactivated

PRA 20 Settings



Press to change Volume (normal/ loud/ off /low)

Press to change units (1/8 / 1/16 / off)

PRA 20 Menu Press ON/OFF for 3 sec. to enter





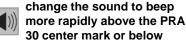












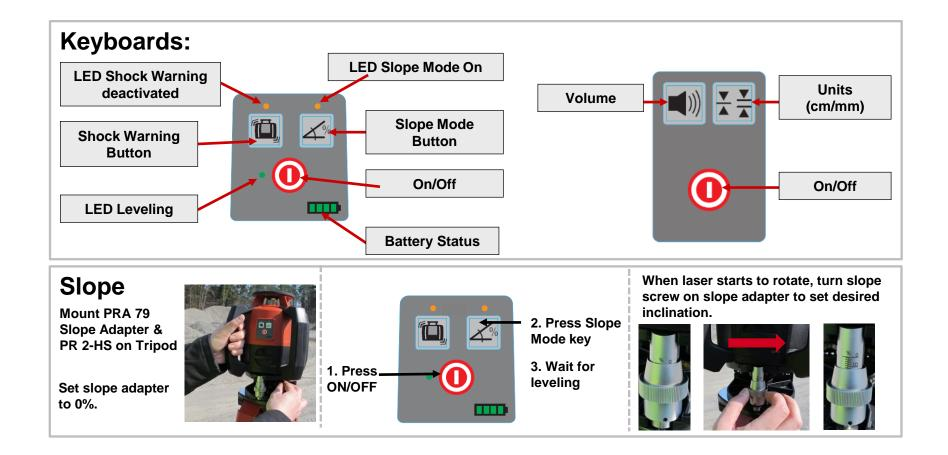


change digital measurement units from mm (Metric) to inches (Imperial)





PR 2-HS Quick guide



^{*} Read the operating instructions before the tool is used for the first time

