

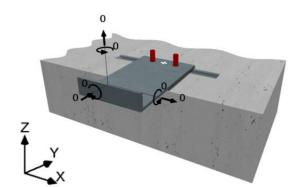
## **ANCHOR CHANNEL CHECKLIST:**

	Unit
Design standard	
Application	
Channel type	
Channel material	
Channel length	
T-bolt material	
T-bolt diameter	
Concrete compressive strength (cylinder), $f_{c,cyl}$	
Concrete compressive strength (cube), $f_{c,cube}$	
Concrete thickness	
Plate dimension	
T-bolt spacing	
Distance to load application point	
Distance of plate overhang (for Top)	
Distance to edge of slab (for Top)	
Distance to bottom of slab (for Face)	
Distance to top of slab (for Face)	
Given input load	
Tension, N	
Shear, V <sub>x</sub>	
Shear, $V_y$	
Torsion, M <sub>z</sub>	
Moment, M <sub>x</sub>	
Moment, M <sub>y</sub>	
Additional input :	
Additional input:	

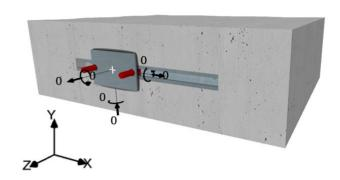
For attachment (drawing/sketch etc. of the arrangement), please attach to the Hilti Online request form.



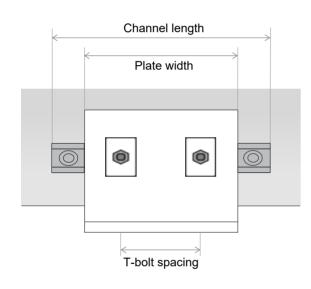
### Top

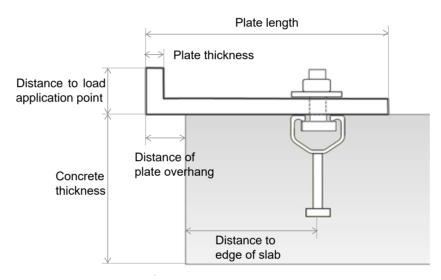


#### Face

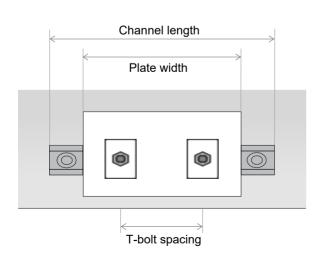


# Top





#### **Face**



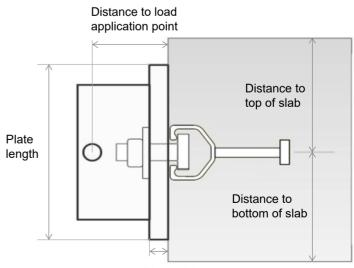


Plate thickness